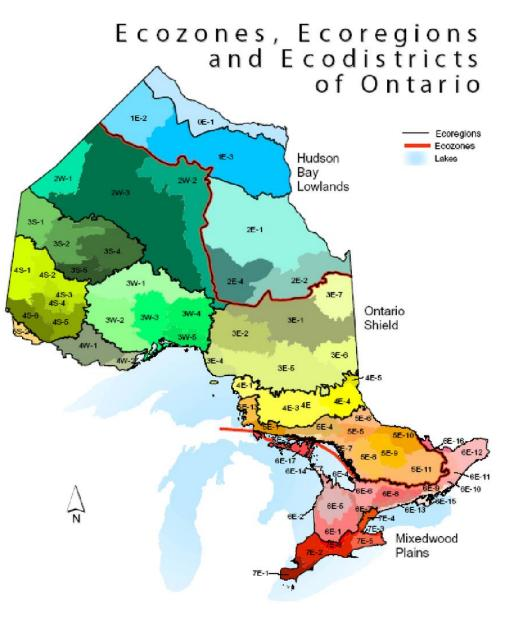
Wildlife in Your Woodlot

Definitions

Landscape Management

It is a combination of habitat patches or ecosystems within a defined ecological unit on the landscape with similar ecological characteristics such climate, soils, geology, forest types, wildlife, etc. that are managed with a common objective

For a woodlot owner: What role does my woodlot play within the context of its surrounding landscape?



It is important to think of your woodlot and its role in the surrounding landscape



Coleman property 115 acres

Powered By Land Information Ontario | ACCESSIBILITY | PRIVACY | IMPORTANT NOTICES | © QUEEN'S PRINTER FOR ONTARIO, 2014

ECOSYSTEM

"Specific communities of living things interacting with one another"

- An ecosystem can be:
- $\boldsymbol{\cdot}$ a northern spruce forest
- $\boldsymbol{\cdot}$ a beaver pond within the spruce forest
- the shoreline of the beaver pond
- $\boldsymbol{\cdot}$ a decaying log on the shoreline.

It's all about scale. Your woodlot could be considered an ecosystem or you could have several small ecosystems in your woodlot.

Biodiversity

It is the number or "diversity" of species within a defined area.

Again it is a matter of scale, for example:

- a site district
- · a landscape
- · an ecosystem

Or

Your woodlot



1. House Sparrows 2. Black-Capped Chickadee 3. Northern Cardinals



6. Mourning Dove Red-bellied Woodpecker & Northern Flicker 9. Dark-eyed Junco


11. Blue Jay



10. American Goldfinch


12. Tufted Titmouse





Ontario Tree Marking Guidelines for Biodiversity

- Underrepresented trees
- · Stick nests, especially those you know are active (hawks and owls)
- Winter cover (e.g. for deer; hemlock, white cedar at least 70% canopy closure
- Old growth or old growth characteristics
- Downed woody debris
- Vernal woodland pools
- Species at risk
- · Cavity trees 3 to 9 per ha (2.5 acres)
- Mast trees
- Supercanopy trees
- . Diversity of habitat types



All Woodlands Provide Habitat for Wildlife

However many wildlife have special needs

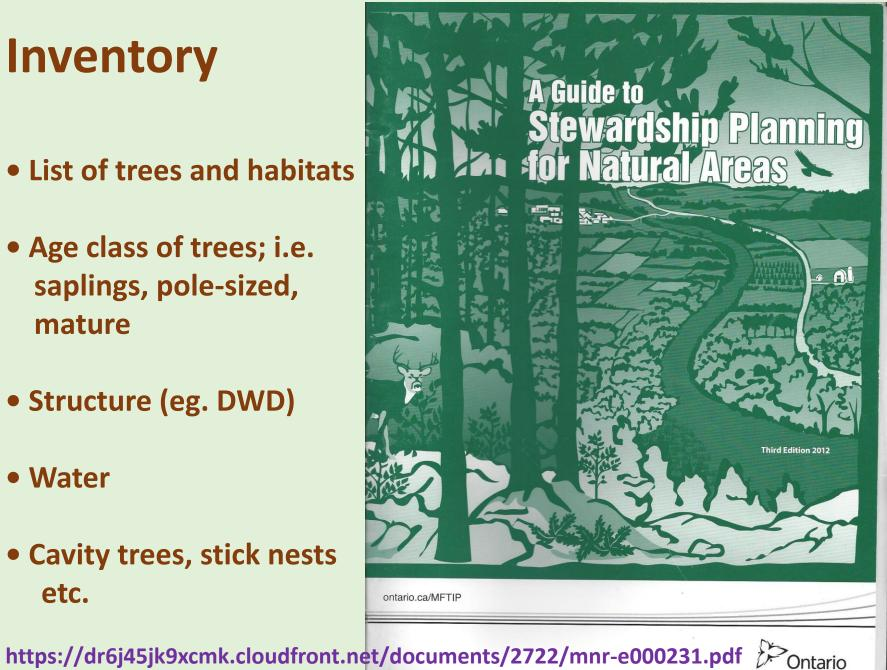
 Some are generalists and can use a variety of habitat types, e.g. raccoons, eastern coyote and deer – very adaptable

• Some are specialists and have very specific habitat needs – not very adaptable;

- e.g. · cerulean warblers and scarlet tanagers prefer forest interior
 - forest amphibians need vernal pools
 - many wildlife need tree cavities
 - many wildlife need wetlands
 - some wildlife have to have certain types of grasslands
 - although deer are generalists, they need food and cover both summer and winter

Inventory

- List of trees and habitats
- Age class of trees; i.e. saplings, pole-sized, mature
- Structure (eg. DWD)
- Water
- Cavity trees, stick nests etc.



More Detail on Wildlife Habitat

You can add more detail for species you are especially interested in For example,

• Ruffed Grouse - is there aspen in all age classes?

- is there conifer cover near the aspen for winter?
- are there other food sources; e.g. ironwood, acorns?
- are there small openings and/or areas with low brushy cover (brood habitat)?

More Detail on Wildlife Habitat

• Deer - is there a food supply in summer; open areas and areas with low shrubby cover and in fall e.g. acorns

- is there conifer cover for winter?
- is there winter browse?

Wild Turkey - open areas with a summer food source
 winter roosting trees and food supply

• Woodland Amphibians – are there vernal pools?




Wildlife Management Objectives

Make A Plan



Specific goals Measureable results Achievable – don't take on too much Reasonable – results oriented Time bound – set up a schedule

Make a Topographic Map https://www.ontario.ca/page/topographic-maps



Coleman Property

Forest Compartments

Property Management Objectives <u>Tolerant Hardwoods</u>

- $\boldsymbol{\cdot}$ manage for high quality hardwoods
- $\boldsymbol{\cdot}$ increase diversity of mast trees
- eliminate buckthorn and reduce prickly ash

Mixed Conifer – Cedar

- manage for wildlife (deer and grouse)
- retain cover and increase food supply
- increase mast tree diversity and promote early succession growth



Tolerant Hardwoods

Deciduous Swamp

Mixed Conifer

Plantation (Pr.Sv

duc

Property Boundary

Tolerant Hardwoods

Create small openings Plant mast producing trees Develop new roads and trails Also cut to improve tree quality Remove defective and poor quality trees Remove buckthorn and pull prickly ash

Deciduous Swamp

Areas to be managed for grouse and deer

Early Succession



Downed Woody Debris



The forest floor is where recycling occurs, fungi, insects, bacteria, and earthworms are among the many organisms that break down waste materials and ready them for recycling.

A rotting log is often habitat for a variety of insects, including carpenter ants, bugs, centipedes, beetles and crickets. A larger rotting log may be home to smaller animals as well, including squirrels, raccoons, skunks woodpeckers, owls, snakes and bears



your woodlot lacks downed woody debris?





Plantation

Sapling or polewood forest

Even felling a few trees and leaving them on the ground will add structure.

Focus on trees you may not want to use; e.g. poor quality or defective plantation trees, basswood ...





Brush Pile

- About 3 layers of logs
- Coarse and then fine branches on top



Cavity Trees

- Over 50 species of wildlife use tree cavities
- Live trees better than dead trees
- Variety of cavity sizes, shapes and heights in the trees
- $\boldsymbol{\cdot}$ Some wildlife make their own

What if your woodlot lacks trees cavities?

Immature – sapling or polewood forest





Plantation

You can build and erect nest boxes.

Remember over 50 species of birds and mammals use cavities.

Plans for nest boxes are easy to find on the internet.





Mast Trees

- \cdot Need a variety, they don't all produce seed annually
- \cdot Both hard and soft mast
- \cdot Very important for wildlife as they prepare for winter

Black Cherry

Beech

Bitternut Hickory

Red Oak

Table 4.1 Selected wildlife species that consume mast. Symbols reflect the % of diet comprised by the mast species: + = < 2%, * = 2 to 5%, ** = 5 to 10%, *** = > 10% (data from Martin et al. 1951).

Wildlife	Oak	Beech	Cherry	Hickory	Basswood	Walnut	Ironwood
Deer	***	+		+	-		
Black bear	***	***	***	+			
Raccoon	***		*	+			
Red squirrel	**	**	*	***	+	*	+
Grey squirrel	***	**	+	***	+	*	
Chipmunk	**	**	*	**	**		
Mice	**	+	+	+	+		+
Wood duck	***	*		**			
Ruffed grouse	***	**	**				
Wild turkey	***	*	+	*			
Dow ny w oodpecker	+	+					+
Rose-breasted grosbeak	+	*	**	*			+
Cedar w axw ing			***				
White-breasted nuthatch	***	+		+			
Blue jay	***	*	+	+			

What if

your woodlot lacks mast producing trees?

You can create small openings when cutting firewood and plant mast producers in the openings. Some mast producers; e.g. red oak can tolerate some shade.

Red Oak

Shagbark Hickory

Manage existing mast trees



Thinning

 Increase growth
 Create fuller crowns
 Increase mast production
 Facilitate regeneration

Vernal (Ephemeral)Woodland Pools

These are pools that are wet for a couple of months in the spring.





Blue spotted salamander Yellow spotted salamander Red backed salamander Wood frog Spring Peeper Insects Wood duck

What if

your woodlot lacks vernal pools you want more?






Small depressions designed to hold melt water and spring rains




Underrepresented Trees

Examples:

Could be a .. patch of conifer cover in a deciduous forest



In my woodlot – yellow birch



Past disturbances can affect forest composition



Cattle grazing can eliminate hard maple regeneration and result in more ironwood

Diseases and insect pests can reduce or eliminate some tree species, eg. elm, ash, butternut



Increasing tree diversity in the forest

Retain what you have

Planting

What if

you want early succession habitat?

- Pollinators
 - Bees
 - Butterflies
 - Bats
 - Other Insects
 - Hummingbirds



- Extremely Important for Food Sources
- Helpful to our Native and Ornamental Gardens



Early Succession Habitat For Example, what if

You would like more Ruffed Grouse in your woodlot?

Ruffed Grouse prefer early forest succession (poplar (aspen), birch, cherry, oaks, wild raisin, nannyberry, ..)

Optimum ruffed grouse habitat should include openings, young aspen stands, mature aspen stands with an understory of hazel or ironwood, and dense sapling aspen stands.

Oak, conifers, and lowland brush and trees are an option when aspen is absent.

Up to 116 species are found in an aspen dominated forest



Aspen will grow readily from root cuttings

Root sprouting results in many genetically identical trees, in aggregate called a "clone".



If your woodlot has aspen ...

- Clearcut adjacent to the existing aspen
- Recommendation is for openings no less than 2.0 ha (5 ac), but work with what you have.
- . Aspen needs full sunlight
- . Best to cut late fall or winter



What if ... you want more deer in your woodlot?

Do you have deer now? Spring, summer, fall and/or winter? <u>Winter</u>

- $\boldsymbol{\cdot}$ Deer tend to use the same winter cover year after year
- Although no minimum size it is recommended the "yard" should be at least 10 ha (25 ac)
- At least 50- 60% conifer, typically white cedar or hemlock (snow holding)
- · Canopy closure 60-80% (overlapping branches)
- Stand height ~ 10 m (32 ft) with ave. dbh of at least 18 cm (7 in)
- $\boldsymbol{\cdot}$ Ideal if there is a network of connected patches
- Must be a food source (browse) near the cover
- Deer typically are forced to "yard" when snow depth exceeds 50 cm (20 in)
- Climate change we have many years when deer are not "forced" to yard



Winter Cover for Deer "Deer Yard"



- Usually white cedar or hemlock, good snow holding
- At least 70% canopy closure
- Need adjacent food source (browse)
- \cdot Linked patches of conifer



Winter Cover

If you don't have cover now it would be a long term project to create winter cover with no guarantee of success

You can plant white cedar to expand an existing deer yard.

However deer can heavily browse the cedar



Winter Food

Deer feed on woody browse in winter. Ideally the browse should be close to conifer cover.

Preferred browse species are maples, white cedar, dogwoods and viburnums, yellow birch, white pine and aspen (although they prefer aspen leaves in summer)

Browse should be up to 2 m (6') high

Don't hesitate to use the firewood

Planting? Maybe.



Feeding Deer in Winter

MNRF discourages winter feeding

- deer become habituated
- unhealthy foods
- cause road accidents
- increase population beyond carrying capacity
- disease risk





However I did !*

- where I was cutting firewood, they were also feeding on the browse
- small amount
- spread out in several small piles
- very healthy nutritious mix

Summer Food

Deer use early succession habitat with young trees and shrubs, feeding on leaves. They also use small forest openings and fields feeding on a variety of forbs, flowers and grasses.

> Forest openings and small fields can be brushhogged to keep them green and promote new growth

Food Plots

Can attract deer summer through fall.

Lots of information on food plots, for example the Quality Deer Management Association


Lands kept open cannot be included in the MFTIP program



Fall Foods

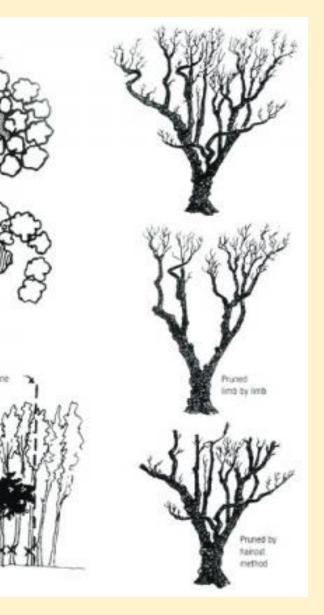
Promote Mast Production

Release and Pruning Wild Apple Trees



Wild Apple Trees

- Select known producers
- Maximize sunlight by eliminating competition
- Prune dea
 - dead wood anytime
 - live wood in late winter
 - better to prune a small amount over several years, never more than 20-30%
- Can add nutrients i.e. manure, fertilizer



What if you want more grassland species?

Short grasses – regular cutting

Tall grasses and shrubs – periodic cutting with brush hog – rotate areas





What if you want old growth forest?

If you have a young forest – you are out of luck!

However, if you have a mature woodlot you can allow your woodlot to age gracefully to produce old growth characteristics; such as the gaps in the forest where old trees have fallen, rotted logs on the forest floor that will create the pits and mounds.

You don't have to cut all of the dead tree



Old Growth Forest

Characteristics

- $\cdot \, \text{Old trees}$
- Dead snags, woody material on the ground structure
- $\boldsymbol{\cdot}$ Pits and mounds
- · Canopy gaps





Diversity in Your Woodlot

Stick Nests



Active – broad winged hawk



Inactive

Supercanopy Trees

- Stand above the surrounding canopy
- Often White Pine
- $\boldsymbol{\cdot}$ Used by bears and raptors
- \cdot Add structure to the forest





Species at Risk

Butternut **(E)**

Cerulean Warbler (T)



Wood Thrush (SC)

Whip-poor-will (T) Gray Rat Snake (T)

What if you want more raptors and small mammal predators?

You could trap and transfer mice to your woodlot





Just kidding !!!

Invasive Plant Species

- Some species are extremely invasive
 Can be extremely harmful to wildlife
 - inhibits growth of native plants
 - can be toxic to wildlife e.g.
 cathartic fruit (buckthorn)

 \cdot Do what you can to avoid and get rid of these

Garlic Mustard

Common Buckthorn







"A conservationist is one who is humbly aware that with each stroke [of the axe or chainsaw] he is writing his signature on the face of the land." Aldo Leopold

"There are some who can live without wild things and some who cannot."

Aldo Leopold

